

Integrated control electronics and amplifiers



TruPower ™ Limiting (TPL)



Intelligent AC[™] System



Compatible with the Remote Monitoring System™ (RMS)



High-power



Extremely low distortion



Reliable and durable



Arrayable

Superior engineering for the art and science of sound.



The DS-2P is a self-powered, arrayable mid-bass loudspeaker designed to supplement the MSL-4 unit in the 40-160 Hz range. It can also be used with other, nonpowered units such as the MSL-3A and MSL-10A. It delivers high audio power with extremely low distortion. The DS-2P uses two 15-inch cone drivers in a folded horn enclosure. These horns have a hyperbolic flare that give the unit maximum energy transfer with minimum frequency response ripple.

The DS-2P has the Intelligent AC™ system, which performs automatic voltage selection, EMI filtering, soft current turn-on, and surge suppression. Installation of

this unit is as simple as plugging-in a power source and an audio signal source.

The amplifier unit is equipped with TruPower™ Limiter technology, which maximizes speaker protection reliability and component life. This breakthrough in speaker control also results in higher SPL at all frequencies, and increased available headroom. Long term power compression, typically 3-6 dB in conventional systems, is less than 1 dB. Maximum SPL capability remains constant even during operation at high levels for extended periods.

DS-2P performance can be supervised using the Remote Monitoring System™ (RMS). This enables users at a computer terminal to monitor such parameters as limiting activity, power output, voltage, temperature, fan speed, and driver status.

The built-in power amplifier is designed for maximum efficiency and reliability. Servicing in the field is facilitated by the modular design of the DS-2P; the entire power/amplifier module can be accessed and replaced, if necessary.



DS-2P SPECIFICATIONS

ACOUSTICAL ¹ (EACH LOUDSPEAKER)	Phase Response ²	±4 dB from 40 Hz to 160 Hz ±60° from 60 Hz to 200 Hz >140 dB SPL peak@1 meter >120 dB
COVERAGE	(-6 dB points)	120°H; 120°V
TRANSDUCERS	Low Frequency	15" diameter MS-15 cone (2)
AUDIO INPUT		10k Ω impedance, electronically balanced XLR (A-3) male and female +4 dBu
AMPLIFIERS		Complementary power MOSFET output stages (audio class AB/H) 1240 watts (620 watts/channel) < .02 %
AC POWER	Automatic voltage selection	250V NEMA L6-20P (twistlock) inlet or IEC 309 male inlet ⁴ 95-125 VAC and 208-235 VAC; 50/60 Hz ⁵ Turn on: 85 VAC; Turn off: 134 VAC; 50/60 Hz Turn on: 165 VAC; Turn off: 264 VAC; 50/60 Hz

Soft Current Turn-on Inrush current <12A @ 115V

PHYSICAL

Dimensions 21 1/4" W x 56 3/4" H x 30" D Weight 243 lbs (110 kg) / shipping: 267 lbs (121 kg) Enclosure Multi-ply hardwood Finish Black textured Protective Grill Perforated metal grill, charcoal-grey foam

Burst RMS Current (<1 sec) @115V: 15A

Max Peak Current During Burst @115V: 22Apk

Max Continuous RMS Current (>10 sec) @115V: 8A

Rigging Aircraft pan fittings (3 on both top and bottom). Working load for each fitting is 600 lbs, which is 1/5 the cabinet breaking strength (with straight tensile pull).

@230V: 4A

@230V: 8A

@230V: 11Apk

@100V: 10A

@100V: 18A

@100V: 25Apk

NOTES

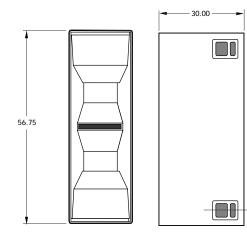
- 1. Acoustical specifications are for the minimum configuration of two DS-2P cabinets and are measured on axis at 2 meters from 1/R image (located at cabinet rear).
- 2. Subject to half space loading, measured with one-third octave frequency resolution in fixed ISO bands.
- 3. Nominal 8Ω resistive load, pink noise, 100V peak.
- 4. Other connectors available.
- 5. The unit is rated at 95-125 VAC and 208-235 VAC, 50/60 Hz, to satisfy EC standards for -10% to 6% AC line voltage.

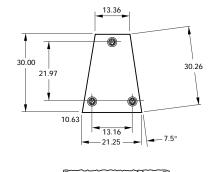
Meyer Sound Laboratories has devoted itself to designing, manufacturing, and refining components that deliver superb sonic reproduction. Every part of every component is designed and built to exacting specifications and undergoes rigorous, comprehensive testing in the laboratories.

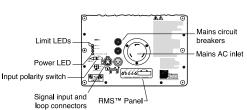
Research remains an integral, driving force behind all production. Meyer strives for sound quality that is predictable and neutral over an extended lifetime and across an extended range.

PHYSICAL DIMENSIONS

ALL UNITS IN INCHES







Rear Panel Locations (U.S. Version)





DS-2P - 04.035.013.01B

MEYER SOUND LABORATORIES, INC.

2832 San Pablo Avenue Berkeley, CA 94702 tel: 510.486.1166 fax: 510.486.8356

e-mail: techsupport@meyersound.com

http: www.meyersound.com